# JASLOK HOSPITAL **JULY 2024** BY JASLOK HOSPITAL

#### **Times Health Survey**

# TIMES HEALTH SURVEY ALL INDIA CRITICAL CARE HOSPITAL RANKING SURVEY 2024

Mid-day Award



Collaboration with Dr Mickey Mehta Influencer & Celebrity Fitness Guru



Jaslok Ratna: Dr. Susil Chandra Munsi



Jaslok Ratna: Dr. Shrinivas Balaji Desai



Jaslok Ratna: Dr. Suresh Vishwanath Joshi



51st Foundation Day Celebration





51st Foundation Day CME





#### **OUR MISSION**

#### **OUR VISION**

- ◆ To make Jaslok Hospital the most respected medical institution of India.
- Providing the highest quality patient care.
- ◆ Nurturing and delivering clinical excellence and research.
- ◆ Doing charity to humanity irrespective of caste. race or denominations.

To be the hospital of choice for patients, physicians and employees by providing state-of-the-art medical care with compassion and dignity.

#### LIFETIME OF CARE

A lifetime of care is as much about our 50 years history as it is about the next 50 and many more years. At its core it is the power of providing the highest quality patient care delivered through well-trained team, cutting-edge technology, research, all with a human touch.

To summarise it is a lifelong commitment from each and every 'Jaslokian' hence a Jaslokian's work is never finished.





#### **EXECUTIVE SUMMARY**

**MEDICAL ACHIEVEMENTS** 

**EXCEPTIONAL CASES** 

**ACHIEVEMENTS** 

SCIENTIFIC PROGRAMS

**HEALTH AWARENESS PROGRAMS** 

ONLINE

**ON-GROUND** 

**AWARDS & RECOGNITION** 

**QUALITY MANAGEMENT SYSTEM** 

**JASLOK IN NEWS** 


#### A MEDICAL MILESTONE: TREATING COMPLEX CASE OF COLON CANCER WITH METASTATIC PROSTATE CANCER AND THYROID CANCER

Mumbai, India - Jaslok Hospital and Research Centre in Mumbai recently treated Mr. George, a 77-year-old gentleman from Zambia, who was presented with symptoms of rectal bleeding and constipation. Prior to this had undergone a surgery for benign prostatic hyperplasia in 2015, which revealed prostatic malignancy. Due to the complexity of his case, involving multiple overlapping issues, he was referred to Jaslok Hospital for comprehensive management. At Jaslok Prompt evaluation revealed a growth in his large intestine that was diagnosed as a cancer of the sigmoid colon.

During a metastatic workup he was found to have high-grade metabolic activity with circumferential wall thickening in the sigmoid colon, moderately increased metabolic activity in a pericolonic lymph node, and metastasis in a solitary pulmonary nodule in the left upper lung. Additionally, an enlarged prostate with extensive osteosclerotic skeletal lesions indicative of metastasis were observed. Low-grade metabolic activity was noted in the right lobe of the thyroid too. PSMA PET confirmed the thyroid lesion to be a secondary deposit.

At Jaslok Hospital, a multidisciplinary team comprising gastrointestinal surgeons, head and neck cancer surgeons, medical oncologists, urologists, and a nuclear medicine specialist evaluated Mr. George. The central question revolved around whether aggressive treatment of the colon cancer in the presence of advanced prostate cancer would benefit him or not? Imaging studies, including a PET scan revealed localised sigmoid colon tumor, localised thyroid cancer and prostate cancer with extensive bone metastasis. On Prostate-specific Membrane Antigen (PSMA) scan for prostate cancer indicated potential responsiveness to Lu-PSMA radiation therapy despite of extensive bony metastasis with good long term survival.

At length on discussion in an Institutional Tumour Board comprising of Dr Shailesh Raina, Director Urology, Dr Mehul Bhansali, Director Surgical Oncology, Dr Vikram Lele, Director Nuclear Medicine, Dr Pravin Agrawal, Sr Consultant GI & HPB Surgery,



George Namakando

Dr Vivek Shetty, Consultant GI & HPB Surgery, Dr Ganapathy Bhatt, Consultant Medical Oncology, Dr Rahul Chhabria, Consultant Cardiology and Dr Savi Kapila, Consultant Anaesthesiology a comprehensive plan was devised. It was surgical intervention for Colon cancer and Thyroid Cancer followed by Lutetium PSMA Radiation therapy for Prostate cancer. On January 6, 2024, Mr. George underwent two major surgeries simultaneously under single anaesthesia monitored by Dr Savi Kapila. hemithyroidectomy was performed by Dr Mehul Bhansali, Director Surgical Oncology and Dr Snehal Bhange, Consultant General Surgery, followed by a laparoscopy-assisted sigmoid colectomy by Dr Pravin Agrawal, Senior GI & HPB Surgeon and Dr Vivek Shetty GI & HPB Surgeon. Despite the lengthy duration of approximately 7 to 8 hours surgery, he demonstrated remarkable tolerance to the procedures. Subsequent to surgery, he was closely monitored in the ICU for any signs of complications. He was mobilized and started on solid diets as per the protocol.

Dr Mehul Bhansali, Director Surgical Oncology opined that "since the patient had a guarded prognosis in view of the extensive skeletal metastasis and lung metastasis from the primary prostatic malignancy as well as a second sigmoid malignancy a consensus decision was taken not to subject the patient for second neck surgery for a completion thyroidectomy.

The final histopathology after the hemi thyroidectomy revealed low grade follicular thyroid carcinoma, minimally invasive type."

Speaking on about George, **Dr Vikram Lele, Director Nuclear Medicine at Jaslok Hospital** said "This patient had 3 malignancies: Of the colon, thyroid and prostate at the same time. PET CT scans with different isotopes helped to characterize these 3 malignancies and map out their spread in the body and to decide which malignancy had spread. Treatment was also given for the metastatic prostate cancer with Nuclear medicine isotope 177Lu- PSMA. The thyroid cancer will be treated with radioactive lodine later. Nuclear medicine is thus playing the major part in diagnosis and therapy of this patient"

**GI & HPB Surgeons Dr Pravin Agraval & Dr Vivek Shetty** said "Between all three malignancies survival of colon cancer is lesser without treatment followed by Thyroid cancer followed by Prostate cancer. Hence he was subjected to aggressive surgical treatment for colon cancer and thyroid cancer"

**George Namakando,** was overwhelmed with his treatment and mentioned" I have survived this only because of the complete team of well-experienced doctors at Jaslok Hospital. They always kept my family updated about every minute detail. I am grateful to all the doctors and nurses who looked after me like a family"

**Dr. Milind Khadke, Director at Jaslok Hospital & Research Centre,** emphasized the significance of adopting a multidisciplinary approach in managing complex cases like Mr. George's. "Our team of physicians and surgeons collaborated seamlessly, pooling their expertise to formulate a meticulously tailored treatment strategy. This commitment to synergy and comprehensive care underscores our unwavering dedication to meeting the diverse needs of our patients."

The patient's departure from the hospital occurred under stable conditions, marking an important milestone in his treatment journey as he prepared to continue his comprehensive care regimen.

# FIRST IN THE WORLD - GROUNDBREAKING TOTAL KNEE REPLACEMENT FOR A PATIENT WEIGHING 193KG AT JASLOK HOSPITAL

Mumbai, India - Jaslok Hospital achieves a remarkable milestone in the field of orthopaedic surgery with the successful Total Knee Replacement (TKR) procedure on a 193 kg patient, marking a significant breakthrough in addressing the challenges faced by overweight individuals seeking knee surgery.

Total Knee Replacement is a life-changing procedure for individuals suffering from debilitating knee pain, restoring mobility and enhancing their quality of life. However, overweight individuals often encounter barriers in accessing this treatment due to increased surgical risks and technical complexities.

The case of 72 years old Mr. Richard Koszarek, weighing193 kg patient admitted to Jaslok Hospital, exemplifies the dedication and innovation required to overcome these challenges. Dr. Rajesh Nawalkar, Senior Consultant Orthopedics & renowned orthopaedic surgeon, led the multidisciplinary team, including Dr. Altaf Patel, Director General Medicine,



Richard & Dr. Rajesh Nawalkar, Consultant Orthopaedics

Dr. Prerana Gomes, Additional Director Anaesthesiology and Dr. Dheemant Goleria, Consultant Plastic & Reconstructive Surgery in meticulously planning and executing the surgery. One of the primary challenges in TKR for overweight patients is anaesthesia risk and the heightened potential for embolism. Additionally, the use of a tourniquet, a standard practice in TKR surgeries, poses technical difficulties due to the larger thigh circumference, increasing the risk of tissue damage and complications.

To address these concerns, Dr. Nawalkar collaborated with instrument manufacturers to design specialized instruments tailored to the patient's unique anatomy, ensuring optimal surgical outcomes. Moreover, extensive pre-operative evaluations and consultations were conducted to ensure patient readiness and informed consent.

The surgery, performed on January 7, 2024, was a testament to meticulous planning and expert execution, with no complications reported during the procedure. However, the journey to recovery was equally crucial, with rehabilitation playing a pivotal role in achieving successful outcomes.

Under the guidance of Dr. Stanley and the dedicated rehabilitation team, the patient received tailored care, including specialized aids for ambulation and ablution, facilitating a smoother recovery process. The support of Jaslok Hospital's management and staff was instrumental in realizing this remarkable medical achievement.

Speaking about challenges in the surgery of such unique case Dr Rajesh Nawalkar, Senior Consultant

Orthopaedics stated-"Every patient is different, and it's crucial to adapt our surgical techniques to address their specific circumstances. By customizing our approach and collaborating closely with our colleagues, we were able to overcome the challenges posed by the patient's weight and achieve a successful outcome."

Adding to this Dr Prerana Gomes, Additional Director, Anaesthesiology said - "Managing anaesthesia for morbidly obese patients undergoing total knee replacement requires a comprehensive understanding of their physiological needs and potential risks. Our team approached this aspect of the surgery with utmost care, ensuring the patient's safety and comfort throughout the procedure."

Speaking about his life, Mr. Richard Koszarek mentioned, "Most of the doctors in India and overseas didn't agree to perform surgery because of my over-weight, however with the guidance of Dr Altaf Patel and with the trained surgical skills of Dr Rajesh Nawalkar, I was finally operated and today I am back on feet."

Dr Milind Khadke, Director Medical Services proudly mentioned "Today, as we celebrate this milestone, we also recognize the importance of perseverance, innovation, and collaboration in overcoming barriers to healthcare access. This case serves as an inspiration to individuals struggling with obesity-related knee issues, highlighting the possibility of achieving positive outcomes through specialized care and expertise".

# FIRST IN INDIA: JASLOK HOSPITAL'S BREAKTHROUGH DIAGNOSIS FOR BILATERAL TRIGEMINAL NEURALGIA

Mumbai, India – Jaslok Hospital & Research Centre proudly announces a significant medical milestone in the diagnosis & treatment of Primary Bilateral Trigeminal Neuralgia (PBTN). A 56-year-old housewife from the interiors of Maharashtra, suffering from this debilitating condition, has experienced complete pain relief following Bilateral Micro Vascular Decompression (MVD), marking a major advancement in neurosurgery and the first in India.

The patient, with a five-year history of severe, shock-like pain on both sides of her face, endured excruciating episodes that lasted several minutes and were triggered by everyday activities such as talking, eating, brushing her teeth, and

even exposure to a cool breeze. Despite various medical treatments, she found no relief because the disease was not diagnosed. The excruciating pain made it difficult to perform basic household duties to an extent that it led to the development of suicidal thoughts.

Referred to Jaslok Hospital in October 2023, Dr. Raghvendra Ramdasi diagnosed her with Bilateral Primary Trigeminal Neuralgia. An MRI scan revealed vascular loops compressing her trigeminal nerves (fifth cranial nerve) on both sides.

Primary Bilateral Trigeminal Neuralgia is an extremely rare, with an incidence ranging from 0.6% to 5.9%. To date, only about 24 cases have been reported in the English medical literature, with none from India. This case marks the first reported instance in India where Bilateral MVD was performed, resulting in complete pain relief.

The trigeminal nerve, or fifth cranial nerve, supplies sensation to the face through three divisions. Trigeminal Neuralgia is a chronic pain disorder characterized by sudden, severe facial pain, often described as electric shock-like. Typically unilateral, the condition affects one or more divisions of the trigeminal nerve. In about 85% of cases, the cause is a vascular loop compressing the nerve at its root entry zone. While medications such as Carbamazepine, Gabapentin, Lamotrigine, and Topiramate can offer relief, Micro Vascular Decompression (MVD) remains the gold standard treatment. This surgical procedure involves placing a Teflon sponge between the nerve and the compressing vessel.

Under the leadership of Dr. Raghvendra Ramdasi, Consultant Neurosurgery at Jaslok Hospital, the medical team including Dr. Purnima Shah, Dr. Rajani Prajish and Dr Savi Kapila performed Bilateral Micro Vascular Decompression, initially operating on the more severe left side, followed by the right side a week later. Post-surgery, the patient experienced complete pain relief, significantly improving her quality of life. Six months later, she continues to live pain-free, able to resume normal activities without fear of pain attacks. Dr. Raghvendra Ramdasi, Neurosurgeon at Jaslok Hos-

pital: "Bilateral Trigeminal Neuralgia is often described as one of the most painful conditions a person can



Dr. Raghvendra Ramdasi, Consultant Neurosurgery

experience. This rare case was accurately diagnosed and hence treated with precision with Bilateral Micro Vascular Decompression, the first in India. Seeing our patient regain her quality of life after 5 years and live pain-free is the greatest reward. This case highlights the importance of expert diagnosis and the need for specialized care in managing rare conditions."

**Kiran Awasthi** with joy mentioned "Dr Ramdasi is has brought me from the doors of death. I was about to commit suicide as the pain was unbearable. He has gifted me a new life"

Dr. Paresh Doshi, Director of Neurosurgery, Functional neurosurgery and Stereotactic Neurosurgery, at Jaslok Hosptial, "The diagnosis of Primary Bilateral Trigeminal Neuralgia (PBTN) is a rare occurrence and the successful completion of bilateral MVD at Jaslok Hospital is definitely a commendable achievement. While the surgical procedure of Bilateral Micro Vascular Decompression (MVD) is well-established, Bilateral Decompressive Surgery is uncommon."

Dr. Milind Khadke, Director Medical Services of Jaslok Hospital: "The successful treatment of Primary Bilateral Trigeminal Neuralgia with Bilateral Micro Vascular Decompression, the first in India, is a monumental achievement for Jaslok Hospital. We are proud of our team's dedication to be vigilant in diagnosis of rare cases and thereby delivering life-changing results. I am delighted to see our patient walking out pain-free and continuing the same now for months"

# THE CRITICAL ROLE OF VIGILANT MONITORING IN PREGNANCY-RELATED CARDIAC CONDITIONS

Cardiac disease during pregnancy presents a significant challenge due to the physiological changes that occur in a woman's body during gestation. These changes, which include increases in blood volume, heart rate, and cardiac output, are essential to meet the demands of the developing fetus. While most women tolerate these changes well, those with pre-existing cardiac conditions or those who develop cardiac issues during pregnancy may face complications that can affect both maternal and fetal health. Indeed, these conditions present a substantial risk of morbidity and mortality. However, with early detection and meticulous follow-up integrated into routine care, many of these incidents can be effectively treated or managed.

#### **Pre-existing Cardiac Conditions**

- 1. Chronic Hypertension: High blood pressure existing before pregnancy can increase the risk of complications such as preeclampsia, gestational hypertension, and eclampsia. It requires close monitoring and management throughout pregnancy to prevent adverse outcomes.
- 2. Pulmonary Hypertension: Elevated blood pressure in the pulmonary arteries leads to increased resistance to blood flow in the lungs. Pregnancy can exacerbate pulmonary hypertension and increase the risk of right-sided heart failure and maternal mortality.
- 3. Valvular Heart Disease: Conditions like mitral valve prolapse, aortic valve stenosis, and mitral valve stenosis may worsen due to the increased demands on the heart and circulatory system during pregnancy. The increase in blood volume and cardiac output to support the developing fetus can exacerbate existing symptoms such as shortness of breath, chest pain, fainting, and fatigue, or lead to new complications like heart failure and arrhythmias.
- **4. Congenital Heart Disease (CHD):** Conditions like atrial septal defect (an abnormal opening between the upper chambers of the heart) and ventricular



Dr. Nihar Mehta, Associate Director, Structural Heart Valve Disease

septal defect (a hole in the wall separating the lower chambers of the heart) lead to increased workload on the heart. This can cause symptoms such as fatigue, shortness of breath, and palpitations, which can worsen during pregnancy.

#### **New-Onset Cardiac Conditions**

- 1. Gestational Hypertension Preeclampsia: A pregnancy-specific condition characterized by new-on-set hypertension (systolic blood pressure ≥140 mmHg or diastolic blood pressure ≥90 mmHg) after 20 weeks of gestation, accompanied by evidence of end-organ damage, such as protein-uria, thrombocytopenia, renal insufficiency, liver dysfunction, or neurological symptoms. It can lead to serious complications for both the mother and the fetus if left untreated.
- 2. Eclampsia: A severe complication of preeclampsia characterized by the onset of seizures in a woman with preeclampsia, unrelated to other cerebral conditions. It requires immediate medical attention to prevent maternal and fetal morbidity and mortality.
- 3. Peripartum Cardiomyopathy (PPCM): A rare but potentially life-threatening condition characterized by the development of heart failure during the last month of pregnancy or in the months following childbirth, typically within five months postpartum. It affects women who previously had no

history of heart disease. Symptoms of PPCM may include fatigue, shortness of breath, swelling of the legs, ankles, and feet (edema), difficulty lying flat due to shortness of breath (orthopnea), rapid or irregular heartbeat (palpitations), and coughing or wheezing, especially when lying flat. These symptoms can vary in severity and may mimic those of other pregnancy-related conditions, making diagnosis challenging.

- **4. Arrhythmias:** Irregular heartbeats, including ectopic heartbeats, supraventricular tachycardia (SVT), atrial fibrillation (AFib), and ventricular arrhythmias, can occur due to hormonal changes and increased blood volume during pregnancy. While most arrhythmias are benign, some may require medical intervention for management. Close monitoring by healthcare providers is crucial.
- 5. Coronary Artery Disease (CAD): Although myocardial infarction (heart attack) in pregnancy is relatively rare, it can have serious consequences such as arrhythmias, heart failure, or even sudden cardiac death. Management typically involves close monitoring, lifestyle modifications, and sometimes cardiac interventions to ensure the safety of both the mother and the baby.

Effective management of cardiac conditions during pregnancy includes early detection, close monitoring, individualized treatment, careful medication management, and lifestyle modifications. Consideration of interventions like cardiac surgery or percutaneous procedures before or during pregnancy can reduce risks. Controlling risk factors, fetal monitoring, delivery planning, emergency preparedness, and postpartum care are essential to ensure the health of both the mother and the baby. A multidisciplinary approach to care, involving collaboration between obstetricians, cardiologists, nurses, and other healthcare providers, is crucial for ensuring optimal outcomes.

Case-Study - A 31-year-old woman in excellent health experienced a complication during her twin pregnancy, underscoring the importance of vigilant monitoring and prompt intervention in managing pre-eclampsia. Initially, her pregnancy progressed smoothly with no issues detected during regular prenatal check-ups and sonographies. However, in the seventh month, a borderline high blood pressure reading of 140/90 mmHg was noted. Despite normal cardiac function, her cardiologist prescribed pregnancy-safe blood pressure medications due to the twin pregnancy and her age. At 33 weeks, her blood pressure surged to 160/100 mmHg, and proteinuria was detected, signalling pre-eclampsia.

She was immediately hospitalized, and medication reduced her blood pressure to 130/84 mmHg. Nonetheless, at 34 weeks, her blood pressure rose again, and foetal distress was observed in one twin. The medical team performed an urgent caesarean section, delivering the twins who were then admitted to the neonatal ICU for observation. Postpartum, the mother continued blood pressure medication, compatible with breastfeeding, gradually tapering off as her condition improved.

Dr. Nihar Mehta, Associate Director- Structural Heart Valve Disease at Jaslok Hospital emphasized that timely intervention and meticulous monitoring averted severe cardiovascular complications, ensuring the safe delivery of both twins and highlighting the critical role of proactive management in optimizing maternal and foetal outcomes. This case illustrates the necessity of vigilant monitoring and prompt intervention in high-risk pregnancies, particularly those involving twins in women over 30, to minimize the risks associated with pre-eclampsia and ensure the well-being of both mother and babies.



# WORLD'S FIRST COMPREHENSIVE CLINICAL TRIAL UNVEILS GROUNDBREAKING RESULTS IN PARKINSON'S DISEASE MANAGEMENT

Mumbai, 10th April 2023 - On the eve of World Parkinson's Day, Jaslok Hospital and Research Centre is proud to announce the unveiling of ground-breaking findings from the World's First Comprehensive Clinical Trial aimed at slowing the progression of Parkinson's disease. Led by Principal Investigator Dr. Paresh Doshi, this landmark trial marks a significant milestone in Parkinson's care, potentially revolutionizing management approaches and enhancing the quality of life for patients and caregivers worldwide.

Parkinson's Disease (PD) affects over 10 million people globally, with a particularly high prevalence in Asia, notably in India. The disease significantly impairs motor functions and quality of life due to the degeneration of dopaminergic neurons. Current treatments focus primarily on symptom management, leaving a critical gap in altering the disease's progression.

This pioneering trial explores the potential of transformative approaches such as dance and music therapy, along with mindfulness meditation, in managing PD symptoms and improving overall well-being. The study, conducted at Jaslok Hospital and Research Centre, engaged 28 individuals diagnosed with mild to moderate PD over a duration of six months.

Methodology: After obtaining informed consent from the patient, patients were randomly assigned by a computer-generated algorithm either to a therapy or a control group. The group chosen for therapy was offered either dance or music as their preferred form of therapy option. The philosophy is that people who love music may not like dance, and people who like to dance may prefer dance over music. Both groups of therapy were also given guided meditation by an expert trainer in the field of meditation. Several Parkinson's Disease related scorings were performed to evaluate the motor function, behaviour, mood, and cognitive functions of these patients before the trial and on the completion of the trial. The control group was also evaluated in the same manner. Both groups



The Team Led By Dr Paresh Doshi for Parkinson's Disease

continued their usual medical management. A patient diary was maintained to ensure adequate compliance, and patients who could not follow the required schedule were excluded from the trial.

#### Results:

We assessed two main areas of primary results. The first was the quality of life (measured by Parkinson's disease Questionnaire-PDQ39), and the second was the gold standard used to determine the impact of any treatment on the progression of Parkinson's disease (Unified Parkinson's diseae rating scale - UPDRS). Additionally, we included two other data points to evaluate the impact of this treatment on the caregivers: PDQ-Carer change and Zarit Burden Interview Change.

All these four endpoints showed significant improvement, which was statistically significant, as seen in the below graph.

#### These results confirm the following:

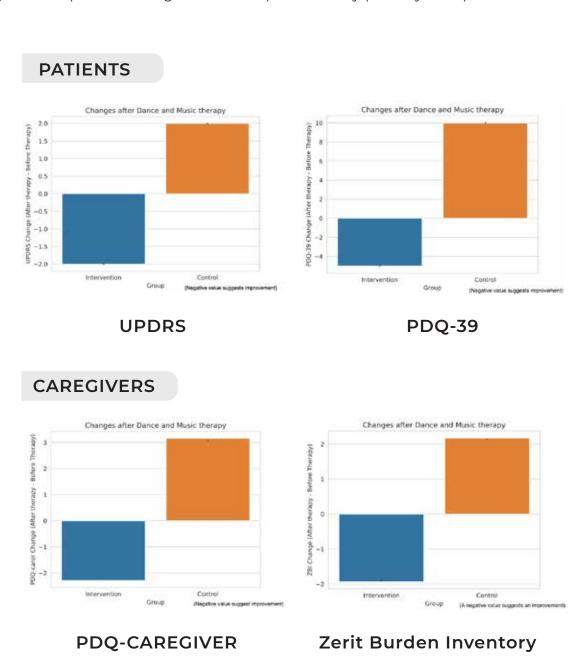
That any therapy which the patient prefers, i.e. dance or music; along with meditation, has a definitive impact on the progress of the Parkinson's disease and also on the quality of life of the patient. This also translates into better well being and improved quality of life for the

caretakers. Notably, the benefits observed in this trial extend beyond the intervention period, indicating the potential for long-lasting effects.

The results underscore the importance of exploring alternative therapies in managing PD comprehensively. Future directions include longer-term studies and investigations into diverse populations.

#### Additional key findings

Besides the above results, there was improvement seen in other areas like mood (Beck depression scale), memory function (MMSE), Balance (TUG and Berg Balance test) and Anxiety (Anxiety scale).



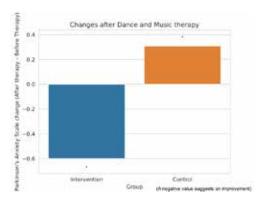
Commenting on this Prof. (Dr.) Paresh Doshi, Prinicipal Investigator of the trial and the Director of Neurosurgery and Stereotactic and Functional Neurosurgical program at Jaslok Hospital and Research Centre says, "These results mark a significant leap forward in Parkinson's care. Our trial demonstrates the potential of alternative therapies in not just managing symptoms, but in potentially slowing the progression of this debilitating disease. Through innovative approaches like dance and music therapy, we are paving the way for a brighter future for Parkinson's patients and caregivers worldwide."

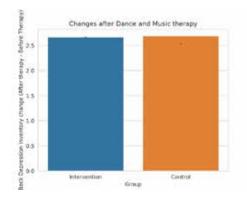
Explaining about the uniqueness of this trial, Dr. Doshi highlights that:

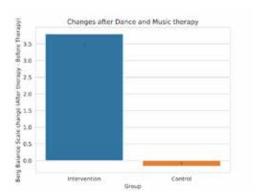
- 1. This is the first trial to have a blinded randomised evaluation of patients undergoing treatment and not undergoing therapy ever presented or studied in the world.
- 2. This is the first-ever trial in the world that has evaluated not only Parkinson's disease but also the caregivers' burden in the management of Parkinson's disease through dance and music therapy.
- 3. This trial laid a lot of emphasis on the quality of life, which was one of the principal trial endpoints which again has been very rarely evaluated for this form of treatment.
- 4. This level of detailed evaluation of motor disability, mood, behaviour, and cognition has always been performed in surgical interventional trials or medical interventional trials but never in any trials where no intervention accept therapy like dance and music were offered.

"At Jaslok, we are committed to pushing the boundaries of medical research to improve patient outcomes. This groundbreaking trial reaffirms our dedication to innovation and patient-centered care. By harnessing the power of alternative therapies, we are not just treating Parkinson's disease, but transforming lives. Our mission is to continue leading the way in redefining standards of care and making a tangible difference in the lives of those affected by Parkinson's." says Dr. Milind Khadke, Director Medical Services at Jaslok Hospital.

As we unveil these remarkable findings on the eve of World Parkinson's Day, Jaslok Hospital and Research Centre reaffirms its commitment to advancing Parkinson's care through innovative research and patient-centered approaches.



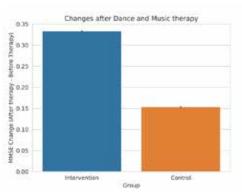




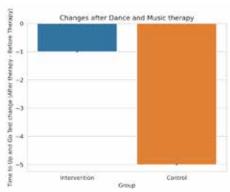
**Anxiety Scale** 

**Beck's Depression Scale** 

**BERG Balance Test** 



MMSE (Cognitive Scale)



**TUG Test** 



# ACHIEVEMENTS

# DR SHOAIB PADARIA, DIRECTOR VASCULAR SCIENCES ACADEMIC ACTIVITIES MAY – JUNE 2024



**Dr Shoaib Padaria, Vice President - IUA,** delivering an Invited Lecture on Thyroid Dysfunction and Vein Diseases at the World Congress of International Union of Angiology, at Porto, Portugal, on 14th June 2024



**Dr Shoaib Padaria, Vice President of IUA,** with members of the Indian Delegation at the World Congress of International Union of Angiology, at Porto, Portugal, on 15th June 2024



Dr Shoaib Padaria, Vice President of the IUA, delivering an invited lecture on Growth Factors in Venous Ulcers, at the World Congress of International Union of Angiology, on 15th June 2024.





Dr Shoaib Padaria, Chairman of the South Asia
Chapter of IUA, with delegates from Nepal, Sr Lanka,
Thailand and Indonesia



Dr Shoaib Padaria, Vice President of IUA, invited as Guest Speaker to deliver a talk on Treatment of Incompetent Perforator veins at the Egypt Africa Vein Conference held at Cairo, May 2024. Dr Padaria delivered an online virtual talk at the conference on May 16th 2024



Dr Shoaib Padaria, Vice President of IUA, invited as Guest
Speaker at the Silk Road Venous Conference organised by the
Vascular Society of Georgia. Dr Padaria delivered an online virtual
talk on May 17th on "Anterior Accessory Saphenous Vein
management".

#### 51<sup>ST</sup> YEAR ANNIVERSARY CELEBRATION

Jaslok Hospital celebrated the amazing doctors and employees with a heartwarming felicitation ceremony, followed by an evening filled with laughter, music, and dance. From a hilarious stand-up comedy act to incredible cultural performances by our talented team, it was a night of joy and appreciation.

#### FELICITATION OF DOCTORS & EMPLOYEES

#### **Jaslok Ratnas**







#### **Employee Felicitation**

















































#### **CULTURAL PROGRAMS**



#### **JASLOK FOUNDATION DAY**

Honoured the Founders and launched the new OPD complex on the 2nd and 3rd floors. This new space on the North-side includes a Multispecialty OPD, Health Check-up Department, and Investigation Departments. It's a blend of modern design and top-notch facilities, adding to Jaslok's mark of excellence. Chairperson, Trustees, CEO, and esteemed consultants joined for the inauguration.

























# $51^{\rm ST}$ FOUNDATION DAY CME BY JASLOK HOSPITAL IN ASSOCIATION WITH JAIN DOCTOR FEDERATION

Convenors: Dr. S. B. Desai and Dr. Paresh Doshi led the event, featuring

Keynote Address: Dr. Dipankar Dasgupta

Topic: Indian philosophy of pain.

**Success Mantras :** Dr. G. N. Mansukhani and Dr. J. D. Sunavala, who also launched his book "ER Ready Reckoner." Engaging debates:

- Al in medicine, chaired by Dr. Rajesh Sainani & Dr. Kaustubh Vaidya with insights from Dr. Vikram Lele & Dr. Sanjay Nagral.
- Gender discrimination in the medical profession, chaired by Dr. Ritu Jain & Dr. Gautam Zaveri, with insights from Dr. Sadashiv Chaudhari & Dr. Sudeshna Ray.
- The necessity of research was also discussed, chaired by Dr. Ajit Vaze & Dr. Shruti Tandon, with insights from Dr. Paresh Doshi & Dr. Nilesh Doctor.
- The event was graced by our Trustee, Mr. Vinod Chanrai, and CEO, Mr. Jitendra Haryan, marking a huge success.

  Total Attendees: 250































# CME WITH GHATKOPAR MEDICAL ASSOCIATION AT HOTEL MEGHDOOT

#### **Speakers:**

**Dr. Natasha Tipnis,**Consultant Neurology & Epilepsy
Specialist

**Topic:** Video EEG Monitoring, When, Why, How & Where

**Total Attendance - 67** 

Dr. Upendra Bhalerao,

Consultant Cardiovascular & Thoracic Surgery & Heart Transplantation

**Topic:** Minimally Invasive cardiac Surgery

**Dr. Shailesh Sable,**Director Liver Transplant
Program

**Topic:** Basics of Liver Transplantation













# CME WITH BOMBAY D- WARD MEDICAL ASSOCIATION AT HOTEL KRISHNA PALACE

#### Speaker:

Dr. Dr Shailesh Sable, Director Liver Transplant Program

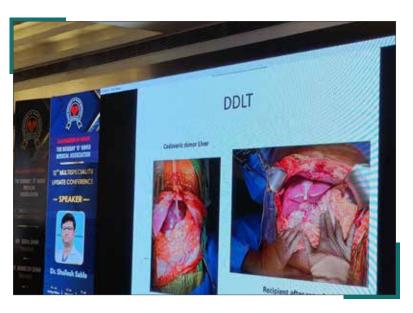
**Topic:** Understanding Liver Transplant

Total Attendance - 230+











#### **CME WITH JAIN DOCTORS ASSOCIATION** AT HOTEL KRISHNA PALACE

**Speakers:** 

Dr Suresh Joshi, **Director Cardiovascular Surgery** 

**Topic:** Minimal Invasive Valve Procedure

a boon for HVD Patients

**Dr Nihar Mehta** 

**Associate Director Structural Heart Diseases** 

**Topic:** Patient Valve Selection for Trans catheter Valve Replacement Procedures.

#### **Total Attendance - 75**











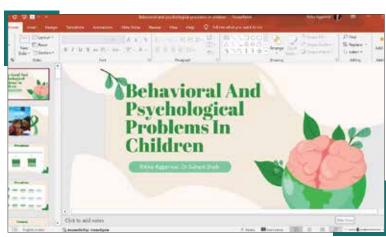
#### **ONLINE ACTIVITIES: APRIL TO JUNE 2024**

Sr. No.	Consultant	Specialty	Attendees
1.	Dr Deepti Ghia	Dermatology	76
2.	Dr Nidhi Khandelwal	General, Laparoscopic & Bariatric Surgery	53
3.	Dr Suhani Shah	Paediatric Neurology	58
4.	Dr Nihar Mehta, Dr Sunil Jain & Dr Sudeshna Ray	Cardiology, Accident & Emergency and Obstetrics & Gynaecology	83
5.	Dr Aabha Nagral & Dr Sachna Shetty	Hepatology and Accident & Emergency	67
6.	Dr Suhani Shah & Ms Ritika Aggarwal	Paediatric Neurology & Psychology	62
7.	Ms Ritika Aggarwal	Psychology	55
8.	Dr H. B. Chandalia	Diabetology & Endocrinology	167
9.	Dr Natasha Tipnis	Neurology & Epilepsy	79
			700

Dr Bhupendra Dholakia, Dr Sunita Manglik, Dr Suresh Agarwal, Dr Leena Bhagat, Dr Sheela Rathod, Dr Hemant Patel, Dr Bharat Bhatt, Dr Priti Bhargava, Dr Meeta Adhia, Dr Pragnesh Shah, Dr Deepak Kriplani, Dr Meera Golani, Dr Atul Doshi & Dr Nitin Shah








#### **ON GROUND ACTIVITIES**

#### ONGC ECG RBS BMD Camp



#### NTPC





#### **UGANDA DELEGATE**

We invited our local partner and their team members:

- Dr.Henry Ddungu (Haematologist)
- Dr.Emmanual Rogers Ssekasanvu (Nephrologist)
- Ms Clare Magnus Medi Team Member (Uganda)
- Mrs. Judith Sheenah- Magnus Medi Country Head.

In their visit they have given a brief introduction about the hospital & the services.

They met Dr. Ashwin Mehta, Dr. Shailesh Raina, Dr. Ganapathi Bhat and Dr. Rushi Deshpande.











#### TANZANIA DELEGATE

We invited Ms. Hawa Mwema (CEO - CARE HEALTH & Hospitality services - Tanzania) & Mr. Jameet (Tauro Health Solutions) for Hospital visit.

In their visit they have given a brief introduction about the hospital & the services. They have also visited our Cath lab to see the facility & met Dr. Ashwin Mehta.







#### **INFLUENCER COLLABORATION**

Holistic Health Programme with Dr Mickey Mehta- Influencer & Celebrity Fitness Guru







#### TIMES HEALTH SURVEY

ALL INDIA CRITICAL CARE HOSPITAL RANKING SURVEY 2024			
Specialities	Mumbai	West	National
① Urology	2 <sup>nd</sup>	3rd	5 <sup>th</sup>
Oncology	3 <sup>rd</sup>	3rd	7 <sup>th</sup>
Cardiology	2 <sup>nd</sup>	2 <sup>nd</sup>	7 <sup>th</sup>
Nephrology	2 <sup>nd</sup>	2 <sup>nd</sup>	7 <sup>th</sup>
Obstetrics & Gynaecology	3rd	3rd	7 <sup>th</sup>
🚷 Paediatrics	2 <sup>nd</sup>	2 <sup>nd</sup>	7 <sup>th</sup>
Emergency & Trauma	2 <sup>nd</sup>	2 <sup>nd</sup>	7 <sup>th</sup>
	2 <sup>nd</sup>	2 <sup>nd</sup>	8 <sup>th</sup>
Neuro Sciences	3rd	4 <sup>th</sup>	14 <sup>th</sup>

#### **MID-DAY AWARD**

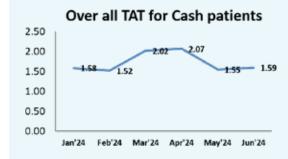








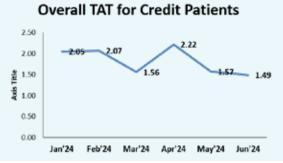
#### **Cash Discharges**

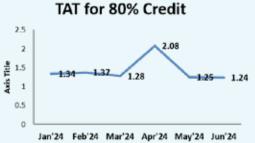




	Total Discharges	Cash Discharges	80% Cash Discharges
Jan'24	991	401	321
Feb'24	933	363	306
Mar'24	993	430	344
Apr'24	977	389	311
May'24	1000	391	313
Jun'24	885	362	290

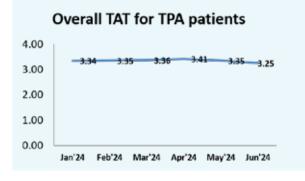
#### **Credit Discharges**





	Total Discharges	Credit Discharges	80% Credit Discharges
Jan'24	991	107	86
Feb'24	933	115	92
Mar'24	993	96	77
Apr'24	977	104	78
May'24	1000	100	80
Jun'24	885	118	94

#### **TPA Discharges**





Jan'24 Feb'24 Mar'24 Apr'24 May'24 Jun'24

TAT for 80% TPA patients

	Total Discharges	TPA Discharges	80% TPA Discharges
Jan'24	991	351	281
Feb'24	933	317	254
Mar'24	993	342	274
Apr'24	977	348	278
May'24	1000	357	286
Jun'24	885	295	236

## GOOD CATCH PROGRAM

Award Category	Description	Staff Name	Location
Top Scorer	Max Incidents Reported	Deepali Dabade	4th East ICU
Most Valuable Player	Near Miss	Ujwala Gawde	Neuro ICU

AWARDS	
For March-April 24	
The second secon	ь.

E WHITTINGS Sign in Control of the Latest News Elections Crick® HT Program of the Latest News Elections Crick® HT Progr

#### Heatwave alert: Watch out for these warning signs of heat stroke that can land you in hospital

Election Results Live Lok Sabha Election 2024 Results Liv

By Parmita Uniyal 🗶 , New Delhi

May 30, 2024 10:46 AM IST

000

Election Bessetts

Do not take symptoms like rapid heartbeat, blazing hot skin, dizziness and nausea lightly as it could be heat stroke. Kr OPEN APP warning signs from experts.





#### City study finds music, dance reduce Parkinson's symptoms

TIMES NEWS NETWORK

It resident Krishna Kadanpopped in over five pills every day to manage file tremors in the left hand and less Parkinson's disease had also furned his wilco "very gruff" and furned him into a pecline who delited stepping and

emoded to a citiment trial and the control of the c

Anger Steina (10), who was diagnossed with the condition three years ago, enrolled in the same stately, but choose diarrelus instead of singing. Endam and Mehta were smoong 20 partects with Parkinson's disease to encode the condition of the study conditioned by neurosurgeon. Dr. Narosh Dophi of Juniole Hospital.

"We used various scales to



months of trusic or dence therapy on need, batteres and nobility and cognition," said Dr Deshi, Aliscores were highser for patients in the intervention group as compared to these in the control

In the lest eight controlles that he moved were slewly. My wife, sheetal, likest to darke, but I hadr't tried it furing the darke sessions, I realised I was walking better and the trumers accuracy less.

Parktruon's disease is the

degenerative disorder affecting over 10 million people worldwide. It's caused by terrocoll demange in the brate, emising deparatise levels to direo and similar motor income.

motor functions is Asia, particularly in his dis. He perculence to high, with around 7 enses per 1 lably people.

the West had shown but interventions such as milk, dance and mindfulness steellarities received someons especialty the ast, and improved quality of life. They, towever, dain't least to any re-

# Dance, music therapy could help manage Parkinson's disease: Study

HT Correspondent

ducted at Justok Hospital or Politier Hospital has demonstrated the positive Impact of dusor and music therapy on Parkinson's disease management.

mass the effects of dater and music therapy and moditation in thesas proposation and the quality of life of patients and caregivers. Participants were disided into a country groups of a thorapy groups, with the latter further disided into soil-groups, for dance or music therapy, based on their professor.

Preklasoria Internate (PII) affects over 10 million people globally, with a particularly logic prevalence in Asia, notably in India. The closure significantly impairs more functions and quality of life due to the degeneration of department; or consumeration of the control of

The study, which was spear headed by Dr Paresh Doeld, neunaurgeou, included 26 pediens with mild to moderate Purkleson's Obsesse.

Its printary objective was to examine the impact of dance music and meditation on the progression of mild and moder What is Parkinson's Disease?

A department or hards street and the training problems with new-department and attention to the training per and other training research.

 Company symptoms, and

on produces

or recipies

(part of the produced or typically in telling

of the produced or typically in the produced or typically i

prophracial
prophr

assess the impact of these them

"We had IJ packetts in the material groups and ID parties who were divisided into sain groups for dance or manic the age tassed on portecipum prefer race. Both the groups were give the standard case. Becamessance was done other situmontals," and

for the patients undergoing dence or music therapy. Dr Doals said there was an hourlong classified includes according and coordinating meetings and dance or music activities. The class ended with 15-minutes or guided mediuntes.

Several Partitioner's Educate visited accellage were performed o evaluate the exoter function, educates, mood, and cognitive excellent, of these partients offer the trial and on the completed on the unit. The control group was a loo evaluated similar for the trial and on the comAccording to the sum of neusurgery doctors at Justo's, under his horn; shown to opened motor rhpthatalchy, blied and summer summer, of bods to subsence movemen; at bolisme. Both music and home are also known to uplift, and and happene the quality of

I takken, on the other has propose of E-execution is a regulate thoughts and our reducing psychologically "ble assessed from and of princery results. The fi the quality of file (means Parkinson's disease Qu make FOQUS, and the reas the Unified Parkinson has the Unified Parkinson.

of primary results. The first the quality of He (measures Partitioners) disease Quant makes POQDB, and the see were the Unified Partitioners' ones the Unified Partitioners' ones the Unified Partitioners' ones the Unified Partitioners' ones the Unified Partitioners' one considered the gold sead to destruction the garge week partitioners' disease. Addit able, we because the support the transfer on well-and the polymen of well-and more other polymen or well-and the other that transfers on the resemble. Burden Inturnities Change. A these foor endpoints showed is ufficient fragrowest-sect, while was statistically elegations. The study concorness suggest the dance and mostic therapy motion taggible boundles his meaning Parkitanout's discusse, supportable, in Improving physicaspects and quality of Rev, see was multicapt the burden on care an authority the burden on care

an intraceg use retries no crass givers," said De Doubl. Krishna Kadara, Si, was flas nous with moderate Parish nous shease and was one of the forticess enrolled for the star at Jasiok Hospited has year. was asteroid on monit therapy: Ageil and can feel remarkable

With the hospital is send log the study for publishing its scienfile journal, it plans to hold further resourch on longer-term studies, exploring other forms of shumative thoraples, or nor facing similar studies on larger

aesent luptatum zzril pat. Ut wisi enimad feugait nulle facilisi exerci tariorement

odio dignissim gui blandit praese

nibh euismod tincialignam erat volutna

#### City study finds music, dance reduce Parkinson's symptoms

delenit augu Lorem ipsun cing elit, sec dunt ut laore pat. Ut wisi e exerci tation aliquip ex ea lorem ipsun bing elit, sec dunt ut laore pat. Ut wisi e pat. Ut wisi e pat. Ut wisi e eum irfure di



Ments seem among a parameter with Farkinson's disconnections of the study sundancied by medical fractionalization. By Parameter and the formula seemed has seemed, beautiful for the study of the study

दैनिक भारकर

NO 17 150

19305

Janick Hospital Steeping for more than 3 hours could halfly dering your boars

**ओवर स्लीचिम •** इससे मोटापा, डायचिटीज , अवसाद की आसंका बढ़ती है, हृदव संबंधी रोगों का भी खतरा

#### नौ घंटे से अधिक सोते हैं तो यह ओवर स्लीपिंग, इसका मस्तिष्क पर सीधा असर



t) with the fee with will simple and much it



रक्तावर्धिकार्थ निकृद्धते हैं। इस्प्रांत्रे सिर दर्द में

स्टान सम्रा क्या

#### चेहऱ्याच्या दुर्मीळ आजारावर मुंबईत यशस्वी उपचार!

अमरावतीच्या महिलेला तोंडात जाणवत होते विजेचे धक्के

अस्री विद्यालयां सहिलालां तार्ड पूर्ण पूर्ण कृत्यांक अस्रास्त्री वेचे राज्याते ५६ वर्गात स्वेतात्व रेज्या ५ वर्षाण्युर मोलने वित्र हामोत्री विद्याले रेज्या ५ वर्षाण्युर मोलने वित्र हामोत्रार्थ व्याप्तात्र कार्म अस्रोत्याल पर मोलाक पृत्रीत्वात् कार्यात्र कार्यात्र अस्रोत्यात्र प्रतिक्षात्र मान्यात्र मान्यात्र प्रतिक्षात्र कार्यात्र कार्यात्र मान्यात्र कार्यात्र कार्यात्र मान्यात्र मान्य मान्यात्र मान्य मान्य मान्यात्र मान्यात्र मान्यात्र मान्यात्र मान्यात्र मान्यात आहेत. एवं का अवस्थाची पहिलो शंकवित्याही कारोत इसमें अहे.

अक्टबर्ग नवार रहवाना अवस्थान हुआ। अवस्थान २०११ कांगुर केल्याचा रीजी बार्जुर अवह बंदन होत होत्या. ही बंदन बिलीब रहित

स्तिति अस्तानी, चानुः अति कृतीना अस्ति। स्तानार्वासने साधा पेत्तो, गा अस्ति कृतानी साति, किस्ता चीर्च स्तितनो की, वेदन केवस प्राताना किया बीततालाच वर्षे, तर प्रीयाज्याच्य वान्यतेत्री सूत्र त्यारामाः व्यारोधः स्त्राप्तवारं

आत्महरयेखाही विचार केला

त्तरे पंचा बंद राजन स्टिसिंग वाना-वान पहिल्ला के कर परिवास अबर राज्यास पेडेल्की केरी की, या पू अपन्य पर्वाचार्मी तानी सामानाव स्थापना विभागी कार, अबरी प्रकृषे वाद सुर्वीयोगी नाम स्थापक समानाव राज्यासकी अवतो सेथे त्रारंतिक स्वाप्तं १४ मण अववद्गः असी स्वाप्तं असी स्वाप्तं प्रतानिक स्वाप्तं प्रतानिक स्वाप्तं स्वाप्तं प्राप्तं स्वाप्तं प्राप्तं स्वाप्तं स्वापतं स्वाप्तं स्वापतं स्व जाराज्योत क्यो केवाड २५ प्रमा अवस्थार आसी

nulla facilisis
odio dignissi
defenit augu
Lorem ipsun
cing elit, seo
dunt ut faore
pat. Ut wisi
Lorem ipsun
cing elit, seo
dunt ut faore
pat. Ut wisi
exerci tation

NB T नवभारत टाइम्स

aliquip ex ea eum iriure de

लोकसभा २०२४

dunt ut lacreet pat. Ut wisi Lorem ipsum o cing elit, sed d

int. Duis autem vei eum in vulputate velit esse illum dolore eu feugiat

#### मुंबई में 193 किलो के अमेरिकी बुर्जुग का नी रिप्लेसमेंट कर डॉक्टरों ने बनाया रेकॉर्ड, दुनिया में पहला मामला

मुंबई के डॉक्टरों ने बताया कि 193 किलोग्राम वजन वाले 72 वर्षीय अमेरिकी व्यक्ति की सफलतापुर्वक टोटल नी रिप्लेसमेंट (टीकेआर) किया गया है। यह सर्जरी मुंबई के जसलोक अस्पताल एवं अनुसंधान केंद्र के सर्जनों ने की है। यह दुनिया में घुटने बदलने की सर्जरी के लिए सबसे भारी वजन वाला मरीज है।

#### मेंद्रच्या दुर्मिळ आजारावर यशस्वी उपचार देशात पहिलाच रुग्ण ; चेहऱ्याच्या नसांमध्ये असह्य वेदना

प्रदेश पूर्वता अवता आवत्। अवता अते, रा आवशाने प्रश्न वन नश्रात्त्वातः अवस्त्रः आसा, न्यामा वृष्यतितः स्मानगातः स्पताः सम्मात साने. जामर्दरात ट्रम्बर्गनस मृतिन्त्रया नामचा रा जाना नेदरी संबद्धित साहे, ज्यासम्बद्धी चेहन्स्टरमा मणार्श्वमध्ये अस्तव वेदस होत अमस्याचे बॉक्टरांचे म्हण्ये आहे. असलोक सन्दालकात एका महिलेका

stacké utlinà di keu e वातारच नाती हर, त्याची शब्दक्रियाती देशात प्रमान्य करणात आसी. ५६ तथीय रूप विशेष आसम्बी पनि पास वर्षातम् पेरूबण्य देन्हे बाह्य असक्ष केटन होता होत्या. त्यांन्या देवीदन सम्पर्शतामधी चीत्याच झाला. हो बेटरा बेश्वर बोलने, खाने आणि यत बारणे यामुळेच नहीं तर बंद edjection of the market होते. पश्चिम अनेक तिकारी सम्बार क्रमण्डल आसे, गांव जाजताचे असूक विद्यन न प्राप्त्याने किया अग्राम



आमहत्त्वा सरण्याचा विचार

RA solves mousehor through boarden. यरमान, जिला मुंबईतील जसलीक रूप्या पाठवण्यात आले. ही, राधवेंद्र शास्त्राणी बांनी तपालणी केली आणि रिका द्विपक्षीय प्राथमिक द्वार्थनिकल म्हास्त्रियाचा सन असल्याचे आवक्षते. एमआरआय रचेनमध्ये असे दिसून आसे की, पेहन्काव्या क्षेत्री आजूच्या ट्रायजेकिंगत नाईका बॉक्क्युमर लूप दावत आहेत.

अशा प्रकारच्या ८५ टक्के प्रकरणांनाचे, राजवाहिनी लुपद्धारे जिस स्वरणा लकुरियत केली जाते. या गंबापेटिन, लंबोट्टिजिन, टोपिरामेट बांसारखी जीवरी आराम देश शकतातः, परंतु माध्यक्षे व्हेरकुरुर डीकंप्रेशन हे सवर्ग मानक उपचार प्रक्रियेत एक टेपलीन क्षणाहिती दरम्यान ठेवला जातो. असी माहिती उपचार करणा-डॉक्टरांच्या टीमने दिली.

#### ०.६ ते ५.९ टाके लोगांमध्ये आतार

प्राथमिक द्विपक्षीय द्वारांत्रीयका न्यूनांत्रिया हा एक अर्थत दुर्गिक आक्रप आहे, जो केव्या ०.६ ते ५.५ टक्के लोकाना प्रथमित करते, आप्रथमित अर्थी केवल २४ प्रकारो नेंद्रती गेथी आहेत, त्यांचेकी प्रकार भारतातील गाही. हे प्रकारण भारतातील पाहिले आहे. याचको बाधारेटला एमाईडी करून रुज्याला वेदनागसून आराम निकास

# मुंबई में लौटी अमरावती की का पहला मामला, मुंह महिला की खोई हुई मुस्कान में लगते थे इलेक्ट्रिक शॉक जैसे झटके

अवस्था में स्टोबालों SS क्वीब क्वील कीरे 5 वर्ष से केशना, मुस्कुराना भूग की थी। गंधरें की जब से सर्वाध्या एक शुलेश जिसती से पींदार इस स्टेशन के गंदर पर से बीहर थी। मिस्टे बोलना और मुख्यूनरा हो नहीं, बीलक खाना तक टीक से नहीं द्वा पार्ती थी। भारत में इस टूर्वच बीवारी का बार परांच मामान है सकत हो पहली सर्वदें। को पाना मामाना है राज्य हो पानाने करती है है उसरावारों निवासी 50 स्वर्धित किरान अवस्थित को 2010 में ही पोर्ट के दन्ते सारक अवस्थित को दें में पीड़ित की इसके पाना को के हिए पीड़ित है आधारती निवास है कि पार्ट के बढ़े अवस्थाती में अस्पत्र दें दें के बढ़े अस्पत्र है के स्वार्ध देखान पीज में इस प्रमुख्य का पात्र त्यांक्ष में इस प्रमुख्य का पात्र त्यांक्ष में इस के स्वार्ध दिख्यों मों और मींगान में दर्द के स्वार्ध दिख्यों

#### बाईलेटल टायजेमिनल न्यूरॉल्जिया बीमारी से ग्रसित वी महिला

क्यूरो तार्कन हो, राज्येद राजवारी में बतान देत प्रभावतार्थ जात में मीतन बादेग्यून द्वार्थीमान स्टूडिंग्याय बीजरी में ब्रांटिंग पार्च गर्दा। यह बीजरी द्वार्थीनाम लेकिन पर बबाव हामो बारों रका वहिता के कारण होता है। यह राजव के तथ महीज वी लेकिन को कुरत्मन प्रमुख्या है और इसे ठीक से काम करने से रोक्स है। ज़ारीने कहाज कि इस बीजरी में महील के चेकरे की बारे एक चूकरे पर पद नई थी। इस मारों जी चोटिंज कराब हो चूकी की इस चाल से अरोला को अरोका को सोच बार

STATE रहें की माना आभार ने करने के जुनकिक करिएन इसके किए प्रित्ते के अभिने के इसके की की संस्थान के कर के की किए में की की किए माने की में स्थान की का इसके के कर के माने का का है, का करना का कुछ करना है, किसने करिएन इसके किया का और की को की होते हैं, किस के किए का इसके इसके की किया का और कीच को बढ़े हैं पूर्व तरह ने असन किए का इस्तु कुर्व करने के किया का और कीच और उसके प्रित्ते के कीच जो का असर सकत है।

dunt ut laoreet o pat. Ut wisi Lorem ipsum do

#### ਅલક। ચાલિકને જેમ અચાનક સંભળાવાનું બંધ થઈ ગયું એવું કોઈને પણ થઈ શકે છે



#### 193 किलो के बुजुर्ग का हुआ नी रिप्लेसमेंट सर्जरी के लिए मैन्युफैक्चरर से डिजाइन कर बनवाया उपकरण

ट गर्मी की मूर्त है। ग्रामी के की मैन्द्रीकारण से का कर



अभीश्वर से अप रिचर्ड कोस्तर्वर (72) पुटना के स्कर्ती सफल हुई और आज में अपने प्रक पर हरें से परेशन में। मुख्दें के डॉक्टरों में किया दोक। स्वाह हूं। निवर्ड कोरजों ज़ मरील

पर जिए ने दुनारियां के ता नातावर न बाताव कि अधिया जरण के लोड़ी में एंडरेसीयित का जीत निर्माण करना एक पूर्वेस हैं, तिले पर करने में परेस्कीयित किना एक पूर्वेस हैं, तिले पर करने जिला बेचन के अपन पूर्विका निर्माण जीवरित होने के कारण मर्जि के प्रथम एकाइस होने कर स्थाव में प्रथम करने के स्थाप कर तहने के स्थाप कर कर ने में मार्चेस में मार्चेस के स्थाप हाई तहने में का सब्दा है है

यतर को देवने हुए क्रांत्रिय के प्रीकट की व के ब्रांत्रिय की अप्रतिक्रिय के उन्हें नेतिका निर्मा तका क्रिया का अर्थ के प्रता को क्रांत्रिय का अर्थ के क्रांत्रिय का अर्थ के क्रांत्रिय का अर्थ का क्रांत्रिय का का क्रांत्र

### ૧૯૩ કિલો વજન ધરાવતા દર્દીની ઘૂંટણની શસ્ત્રક્રિયા કરવામાં આવી



મુંબઈ, તા. ૨૬ : જસલોક હૉસ્પિટલમાં ૧૯૩ કિલો વજન ધરાવતા ૭૨ વર્ષીય અમેરિકન દર્દીની ની રિપ્લેસમેન્ટ સર્જરી (ઘૂંટણ બદલવાની શસ્ત્રક્રિયા) સફળતાપૂર્વક

પાર પાડવામાં આવી છે. વિશ્વમાં પ્રથમવાર આટલું બધું વજન ધરાવતી વ્યક્તિની સફળ ની રિપ્લેસમેન્ટ સર્જરી કરાઈ છે. ડૉક્ટરોએ ઉત્પાદક સાથે વાત કરીને વિશેષ ઉપકરણો બનાવડાવવા પડ્યા છે. અમેરિકાના નિવાસી રિચર્ડ કોસ્જારેકે અનેક ડૉક્ટરોનો સંપર્ક કર્યો હતો, પરંતુ તેમના વધુપડતા વજનને લીધે અમેરિકાના ડૉક્ટરો જોખમ લેવા તૈયાર નહોતા. છેવટે તેમણે જસલોક હૉસ્પિટલનો સંપર્ક કર્યો હતો.

જસલોક હૉસ્પિટલના સિનિયર કન્સલટન્ટ ઑર્થ્રોપેડિક સર્જ્યન ડૉ. રાજેશ નવલકરે પણ ઑપરેશન પહેલાં ચારવાર દર્દીનું કાઉન્સેલિંગ કર્યું હતું અને તેમને જોખમથી માહિતગાર કર્યા હતા. દર્દી ઓપરેશન માટે તૈયાર થયા હતા. ઑપરેશન બે કલાક ચાલ્યું હતું અને એક પગનો ઘૂંટણ રિપ્લેસ કરાયો હતો. દર્દી હવે પહેલાં કરતાં સારી રીતે ચાલી શકે છે. ડૉ. નવલકરેં આ પહેલાં ૧૦૫ કિલો વજન ધરાવતા દર્દીનું ઑપરેશન કર્યું હતું. તેમણે કહ્યું કે વધુ વજન ધરાવતા દર્દી માટે એનેસ્થેશિયાનો ડૉઝ નક્કી કરવો પડકારજનક હોય છે. એમાં ડૉ. પ્રેરણા ગોમ્સે મહત્ત્વની ભૂમિકા ભજવી હતી. દર્દીનું વજન વધ્ હોય તો ઑપરેશન વખતે રક્તસ્રાવનું જોખમ રહે છે. ઉપરાંત લોહીના ગફા જામી જવાથી હાર્ટએટેક પણ આવી શકે છે અને દર્દીનું મૃત્ય પણ થઈ શકે છે.

Mumbai 30 May 2024

178 sq. cm. INR 17 322

POF HTVL

Jasiok Hospital Sleeping for more than 9 hours could badly damage your brain

<mark>ओवर स्लीपिग•</mark> इससे मोटापा, डायबिटीज , अवसाद की आशंका बढ़ती हैं, हृदय संबंधी रोगों का भी खतरा

### नौ घंटे से अधिक सोते हैं तो यह ओवर स्लीपिंग, इसका मस्तिष्क पर सीधा असर



इसका नकेले हैं

मात के लिए प्रश्नेत नीट बेल्ट जरूरी है, लेकिन चंद अप रोजन क्षेत्र पर्विश करते हैं से यह औ at our at rotte the मकता है। सर्वेश पाइट्रेसर के है अवब्र अंग्रा सर्वेश से है

13 से 16 साल की उस के बिजरेरी के लिए 24 पट में अधिकार 10 पर को गेंद एएंग है। कराओं के 预7前9轮电影响台 जनना होते है। राज 10 पट में अधिक गोल गीर मांचेरे विकास EFE 1360 TO sparser of many medicals मानीकर समस्याओं का महेश हो। विकास आहि का सहेश हो सकत अनुमत्र 12 मान तक के बच्चें को - बीचरियां से भी मकते हैं।



रवतवाहिकाएं सिकड़ती हैं राज्यान ओवा सर्विण भी गेंट की

सराव गुणवत का एक प्रकार से है। हमारे स्थापनिकारे पिकृतने हैं, जिससे परिकार तर पहुंचने वाले रश का प्रयक्त प्रथमित होता है। मनड प्रेगर और डामब्दीन को समस्य भी बदले हैं। ये लेले से प्रेमेस करने को असल को प्रभवित प्रश्नवित होती है। दिसार तेजी से

झपकी, सिर दर्द भी

रहा में में परे की पर्यंत्र नेंद्र लेने के बावाइट दिस्पर झमरों अहते राती है। दिन में न सोने पर सिराइई होता है। आप शहर को प्रवाह हजा महसूस परते हैं। सोने के बाव बूद अस्माय सन् रहता है। सह को तरंताज महस्मतं नहीं बनतेः इसके रामस्यत प्रित्यक्ष की मोचने और उत्तव से मोचने राज्यते की बावत बाम नहीं बर कर है।

तमस्या का हलः बेड टाइम

रूटीन जरूर बनाएं अंतर करिंग्ड से प्रधाने वह सम्बंधे मकार सम्बद्धन बेट रहण अस्ट्रेन वा रोज है। प्रदेश के ब्रह्म में ब्रह्म 10 first wait hite. तेथी अर्थ बंद कर दें। इस 30 मिनट को बेह राह्म करीन के रूप में रेक्स बरन पारिए, देने ब्रह्म करें। अगले दिन के लिए कार्य हैयार करें। सुद को साथ-सम्पर्ध से जुड़े कारों को प्य करें।

dunt ut laoreet dolore pat. Ut wisi Lorem ipsum dolor sit cing elit, sed diam non

vulputate velit esse lum dolore eu feuglat

pat. Ut wisi Lorem ipsum cing elit, sed d

at.



#### स्थूल व्यक्तीवरही गुडघा प्रत्यारोपण शक्य

#### जसलोकमध्ये १९३ किलो वजनाच्या रुग्णावर यशस्वी शस्त्रक्रिया

य. टा. विजेष प्रतिनिधी

मुंबई: स्थान व्यक्तीच्या स्थानमा ताण स्थानमा स्थानस्य येती. त्यानुष्टे स्थाना देनीदन सामाने उत्तेत्य आवणाणी सेतातः स्थानमार अस्याद सामानेका कार्याक्षी अस्याद होती. यात सामानेका रुगालायाने पुक्राचे देशहे निताते त्रान्तव्य कार्याक्ष्य पुक्राचे अस्यादेशका त्यानिकार्य सामानिकार्यका रुगालायान्य सामानिकार्यका रुगालायान्य अस्यास्थाने व्यक्ता संस्थानमा अस्यास्थानमा व्यक्ता


रिधर्ड प्रदेशकारक मा ५२ वर्षीय रुग्याचे वजन १९३ किस्टे होते. त्यांना जारतीक रुग्यानाध्ययचे उपकारकारी नात्रके रूपालबायने उपवासको दावत केतं होते हो प्रका नामका गांचा कर्मदानिकाली त्यांच्या गुद्दक प्रत्यानेपणको शस्त्रक्रम रण्यात आली. या टीमानच्ये डॉ.

esent luptatum zzril

et accumsan et

at. Duis autem v n vulputate velit-illum dolore eu fe vellt

अनेकदा नकार पथवला हिमारिक स्थूल असालाने देश व्हेतातील अकटर त्यांच्यावर तमब्रीमाच चरण्यम तप्पर नवाते. नाव की अलगाव परेस मंगी हिलाया माव की अलगाव परेस करेंगी हिलाया मानच्याले की जावाचार परिवासके राजवीरेगा करण्याचा दिलीय त्यांकी पेलला. या पासली राजवीर्थाओं लहु राज्योपर काम प्रकारण्य राजवीर्था



कालक पटेल, हाँ, द्वारा गोम्स अधि डाँ, खेमन गोलीस्थ मांचा समावेश डोता. स्मूल सम्बाधित सस्बद्धिय कालक भूत देते हे कावालसम्ब अगले. या शास्त्रक्रियेच्या येजी लॉलिक्स

पुलनेमध्ये मोता असल्याने अनेक लॉकिक अडपणी येताल. त्याचर मात बरून ही राजबित्य केल्पाची महिन्हें पैद्यक्रीय लागार्थनी वितरी

र्डी. जानाकर पांची काडी विशेष उपकरणांची महत क शतकांकोशकही मेताले. ही उपकरणे उत्पादकांडी संपक्ष

स्रपून रूगाच्या शारीतक ठेवणीयमाचे तयार करून येताले होती. स्थानुहे शारीक्षणेया उत्तम परिशाम दिसून अल्याचे त्याचे सारिततरे, शाराक्षिम

अरम्पयं रायंचं वार्षित्राले. शास्त्रीक्षेत्र करण्यपूर्वं अरमान्यं शार्तिक देशन कार्यं, करं, पास पूर्वं अरमान करणात्र कार्यः, सर्वे करणात्राचे करणात्र वर्तेन, सर्वे करणात्राचे शार्तिक सर्वे प्रत्येक करणात्राचे शार्तिक सर्वे प्रत्येक करणात्र्यं शार्तिक करणात्र्यं वर्तेष वीवार्यं वर्त्यां करणात्र्यं सर्वात्र करणात्र्यं करणात्र्यं सर्वात्र करणात्र्यं करणात्र्यं सर्वात्र करणात्र्यं करणात्र्यं स्वत्यं वर्त्यं करणात्र्यं वर्ष्यं वर्ष्यं वर्ष्यं स्वत्यं वर्ष्यं वर्यं वर्यं वर्ष्यं वर्यं वर्यं वर्ष्यं वर्ष्यं वर्ष्यं वर्यं वर्यं वर्ष्यं वर्यं वर्य तम्ब की पावतकर

#### पार्किन्सन्सवर ध्यान, नृत्य, संगीत थेरपी

संगीत थेरपी सुरू करण्यात आली आहे. जसलोफ थेरपीसाठी निवडलेल्या गटाला त्यांच्या पसंतीच्या रुणालयात सहा महिने चाललेल्या

क्लिनिकल चाचण्यांचे सकारात्मक परिणाम जस्सलाकाचा प्रयोग रूग्णांवर दिसून आले आहेत.

यांनी सांगितले की, जगभरात १ कोटी पार्किन्सन्स रुग्ग पूर्ण झाल्यानंतर या रुग्गांमधील बदलांची नोंद केली गेली. आहेत. भारतातही या आजाराचे मीठे प्रमाण आहे. या या सहा महिन्यानंतर रूपाचा मृद, स्मरणशक्ती, तील आजारात होपामिनर्जिक चेतापेशीचा -हास होतो आणि सांचाळणे आणि चिंता वात सुधारणा होवून जीवनमानाचाही त्यातून स्मृतिभ्रंश होत असल्याने रूज्याचे संतुलन विषडते.

जसलोकमध्ये सीम्य ते मध्यम पार्किनसन्स झालेल्या पार्किन्सन्स आजाराबर मेडिटेशनबरोबरच नृत्य आणि २८ सःग्यांवर सहा महिन्याने चाचणी करण्यात आली

पर्यायानुसार नृत्य किया संगीतोपश्वार देण्यात आला. धेरपीच्या दोन्ही गटांना तज्ज्ञ

> pit lobortis agna alique niam, quis

net,

at.

प्रशिक्षकाडून मार्गदर्शन करून मेडिटेशनचे जसलोक हास्पिटल और रिसर्च सेंटरचे वॉ. परेश दोशों । पडेडी देण्यात आले. चावणी सुरू होण्याच्या आधी आणि Duis autem vel eum i vulputate velit esse llum dolore eu feuglat

defenit augu

consectetuer adipis

Lorem ipsum dolor sit amet, cing elit, sed diam nonummy

smod tinci-rerat volut-

magna aliquam

laoreet dolore

cing elit, dunt ut 1

. Ut wisi

nulla facili

delenit augue

pat. Ut wisi Lorem Ipsum dolor sit amet, consectetuer adiplis-cing elit, sed diam nonummy nibh euismod tinci-

dunt ut laoreet dolore magna sliquam erat

at

het,

nostrud exer s nist ut aliquit tem vel eum

niam, quis nostra pit lobortis nisl u

pit at.

Mid-day Gujarati Inquilab Mid-day Hindi

odio dignissi delenit augu

nulla facilisi

dunt ut laore pat. Ut wisi

cing elit, se

dunt ut laore pat. Ut wisi e exerci tation

cing elit,

aliquip ex ea



SUBSCRIBE

Mumbai News Entertainment Celebrity Life Sports Lifestyle Photos Podcast Timepass Sunday Mid-Day Mumbai Guide Videos Sond Media

Mid-Day Gold Crime News City News News for You Horoscope Careers at Mid-Day

NAME VISSIANO NO TWILLS TREAMY TOURS OF WOODYN

10 5-300-000 VOSC 1000 VV OF

Breaking News Bullet train project: 190 km of viaduct and 321 km of pier work completed ED questions TV actors in fraud forex trading app case Agreement for Central Park in

Home > Lifestyle News > Health And Fitness News > Article > Mens Health Month Routine checks up and screenings men over 40 must consider

### Men's Health Month: Routine checks up and screenings men over 40 must consider



Fremore

Updated on: 25 June 2024 01:41 AM IST | Mumbal Airie Rizvi | sine rzv@md-day.com

odio dignissi detenit augu Lorem ipsun cing elit, seo dunt ut laore exerci tation aliquip ex ea Lorem ipsun cing elit, seo dunt ut laore pat. Ut wisi e exerci tation aliquip ex ea

#### 193 किलो के बुजुर्ग का हुआ नी रिप्लेसमेंट

सर्जरी के लिए मैन्युफैक्चरर से डिजाइन कर बनवाया उपकरण

Sund-Panding@November.com

 मुंबर्ड्, डॉक्टरों में 193 किनों वनन बाते चुळी का महत्त टोटल नो निर्णमार्थेट (गुटल जटाना) महरी भी हैं। विश्व में पहती बात हाने श्रीवण्डेट काँका की तहता नो निर्णमार्थेट मार्थी भी ना हैं। मार्गी के श्रीकट को मैंग्युक्तिकस्तर में का मार्थिक प्रिटलेंक (25.2) मुंदर्ग के प्रश्नेक्ता पनावार्थ पड़े। अधिका के निवासी निर्णमें मोर्गमार्थिक (25.2) मुंद्रग के पर्ट में करानी पीतान में। उन्होंने कई डॉक्टरों से अन्य हालन करावार, विकास बोर्ड पराव्टा मार्ग हुआ। अधिकास्तर उन्होंने नामलेक

अधिशाका उन्होंने त्याकों आगरता का क्या किया। आगरत में प्रश्न जनकारी के अनुसार, मर्गे का राजन सहन अधिक था। जसको अम्प्रकल के सीरिया जसको अध्येपिडा सार्थन डॉ. सार्थ अध्येपिडा सार्थन डॉ. सार्थन



अमेरिका से आए रिवर्ड कोस्जारेक (72) पुटनो के दर्द से परेशान थे। मुंबई के डॉक्टचें ने किया टीक। सर्जरी में घुनीतियां: ज्ञ. नज्जार ने कावा कि अधिव उपन वाले व्यक्ति हैं जिसे पर करने ग्रंज निर्माण करना एक चुनिते हैं, जिसे पर करने में गर्नव्यक्तिमा किना के एडरानाथ आपरेक्टर डॉ. केला प्रेमा ने जाम मुक्तिक निर्माण अपरेक्टर डॉ. केला प्रेमा ने जाम मुक्तिक निर्माण करें के कारण कारी के वला एक्टरका छोने का शास्त्र में प्रस्ता है। इसके अस्त्रमा व्यक्ति की प्रसादना में एक्ट है। इसके अस्त्रमा व्यक्ति की प्रसादना हैं और मरोज सी मीत में हो सकती हैं।

मेरे अतिरिक्त कान के वारण इंडिया और विदेश के कई डॉक्टर सफीरी करने से कता रहें में। को अलाफ पटेल के मार्गवर्शन और डॉ. राजेश के अनुभय और रिक्त के कारण सजीर सकत हुई और अजन में अपने पांच पर सहा हूं। --रिवर्ड कोर-कारेक, मरीज

वनन को देवने हुए अमेरिका के डीक्टर पानेन को काउसींसन की, उन्हें वेडिका रिप्सेस किया गया। पानेत अब पहले से की रिप्स नहीं लेना चारने थे, सन्दिन के कियों में कहता। गरिव ने टीप पर मरिका अधिक चना चले हैं। हमसे चलते की समय उनकी जरू भी का सबसी थी। जनते हुए सन्दिन के लिए लेकर हुए। दो 105 कियते बनन चाले स्पीत की सांदी इस्तील, सन्दिन के पहले हमने 4 जर्र पर सन्दिन चनते और एक पर का पूरणा की थी।

# पार्किन्सन्सवर ध्यान, नृत्य, संगीत थेरपी

मुंबई : पुढारी वृत्तसेवा

पार्किन्सन्स आजारावर मेडिटेशनबरोबरच नृत्य आणि संगीत थेरपी सुरू करण्यात आली आहे. जसलोक

रुग्णालयात सहा महिने चाललेल्या क्लिनिकल चाचण्यांचे सकारात्मक परिणाम रूग्णांवर दिसून आले आहेत.

जसलोक हॉस्पिटल अँड रिसर्च सेंटरचे डॉ. परेश दोशी यांनी सांगितले की, जगभरात १ कोटी पार्किन्सन्स रूण आहेत. भारतातही या आजाराचे मोठे प्रमाण आहे. या आजारात डोपामिनर्जिक चेतापेशींचा -हास होतो आणि त्यातृन स्मृतिग्रंश होत असल्याने रूग्णाचे संतुलन बिघडते. जसलोकमध्ये सौम्य ते मध्यम पार्किन्सन्स झालेल्या २८ रूग्णांवर सहा महिन्याने चाचणी करण्यात आली. थेरपीसाठी निवडलेल्या गटाला त्यांच्या पसंतीच्या

पर्यायानुसार नृत्य किंवा संगीतोपचार देण्यात जसलोकचा प्रयोग आला. थेरपीच्या दोन्ही गटांना तज्ज प्रशिक्षकाइन मार्गदर्शन करून मेडिटेशनचे

घडेही देण्यात आले. चाचणी सुरू होण्याच्या आधी आणि पूर्ण झाल्यानंतर या रूणांमधील बदलांची नोंद केली गेली. या सहा महिन्यानंतर रूणाचा मूड, स्मरणशक्ती, तोल सांभाळणे आणि चिंता यात सुधारणा होवून जीवनमानाचाही दर्जा उंचावला.

m quis nostrud cing ellt, sed diam nom

im qui blandit praesent luptatum zzri

pat, Ut wisi anim admirrim vaniam

odio dignissim qui blandit praesent luptatum zzrii delenit augue duis dolore te feugali nulla facilisi.

nmy nibh euismod tinci-

Lorem ipsum dolor sit.

obortis tital ut aliqui Buis autem vol eum Iputate valit esse n dolore eu feuglat



#### JASLOK HOSPITAL AND RESEARCH CENTRE:

THE

THE

IM

HIRI

I

 $\Pi$ 

INT THE THE

THE THE THE

ter ter ter

AMI AMI AMI

INIT THE THE

THE THE THE

THE THE THE

INI THE THE

THE THE THE

THE PER THE

IMI IN IMI

INTERNET

REST THE

THE THE

THE REAL

IMI IMI

INI INI

REMIT RELY

INIT THE

THEY YELL

IMI IMI

THE THE

IMI IMI

and bed

IMI IMI

HILL HILL

IMI-IMI

IMI IMI

THE THE

THE THE

INII INI

IMI IMI

INIT THE

THE THE

IMI THE  IMI IIII